

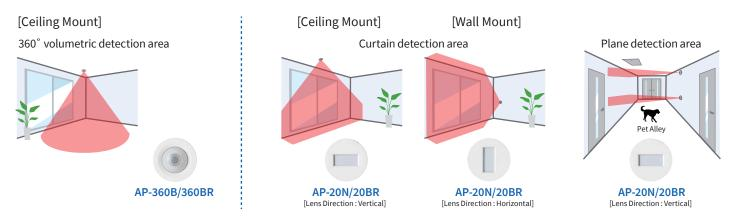


The AP-360B/20NB is a series of recessed mount indoor PIR detectors. The AP-360B provides a 360° volumetric detection area while the AP-20NB provides a 20ft. (6m) curtain area. These discreet detectors can offer low profile installation for various application needs.

Product Features

- Compact and Discreet design
- Light Control Option (AP-360B only)
- Detection Sensitivity : High, Medium, Low
 Tamper function
- Battery Saving Timer (Battery Operated Models only)

Spot Detection Patterns (Ceiling or Wall Mount)

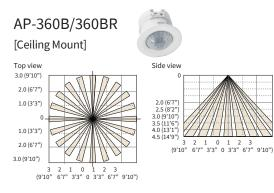


Recessed or 86-type box mount installation

Recessed Mount

The detector can be installed with recessed mount on the walls / ceiling.

Detection areas



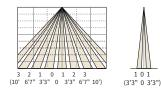


2

Recessed Mount with 86-type box

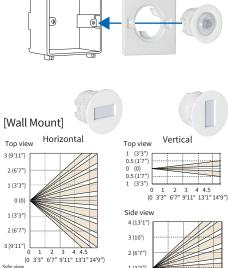
86-type box mount is available by using the included decorative plate.

AP-20NB/20NBR [Ceiling Mount]



Wall mount : Lower than 1.5 m (4.9 ft) height (AP-20NB/20NBR only)

-Ceiling mount : 2.5 to 4.5 m (8.2 to 14.8 ft) height




2.5 (8'2")

2 (6'7") 1.5 (5') 1 (3'3") 0.5 (1'7") 0 (0)

2 3 4 4.5 (0 3'3" 6'7" 9'11" 13'1" 14'9")

86-type box



Mounting Bezel

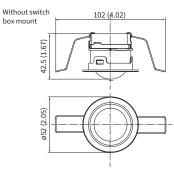
Unit: m (ft., in.)

Specifications

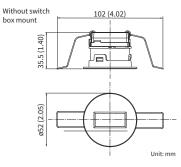
Model	AP-360B(C)	AP-360BR(C)	AP-20NB(C)	AP-20NBR(C)
Detection method	Passive infrared		Passive infrared	
Detection area	ø6 m (ø20') at mounting height 4.5 m (14'9")	ø6 m (ø20' at mounting height: 4.5 m (14'9" ft.)	< Ceiling mount > 6.0 m x 1.0 m (20' x 3'3") at 4.5 m (14'9") height	< Wall mount > 6.0 m x 4.5 m (20' x 14'9") at 1.5 m (4'11") height
Mounting height	2.5 to 4.5 m (8'2" to 14'9")	2.5 to 4.5 m (8'2" ft. to 14'9" ft.)	2.5 m to 4.5 m (8'2" to 14'9")	1.5 m (4'11"): Horizontal 1.0 m (3'3"): Vertical
Mounting type	Recessed ceiling mount/86-type box mount		Recessed ceiling mount/ Wall mount/ 86-type box mount	
Sensitivity	2.0°C at 0.6 m/s (3.6°F at 2'/s)		2.0°C at 0.6 m/s (3.6°F at 2'/s)	
Detection speed	0.3 to 3.0 m/s (1'/s to 9'10"/s)		0.3 to 3.0 m/s (1 [:] /s to 9'10"/s)	
LED indicator	Warm-up upon power on: blinking Stand-by: off Alarm: solid on	Warm-up upon power on: blinking Stand-by: off Walk test: solid on Alarm: off	Warm-up upon power on: blinking Stand-by: off Alarm: solid on	Warm-up upon power on: blinking Stand-by: off Walk test: solid on Alarm: off
Alarm cycle	2 s to 120 s (variable)	Approx. 2 s	Approx. 2 s	
Illuminance	20 to 320 lux (variable/not detected)	-	-	
Battery saving timer	-	120 s/ 5 s selectable	-	120 s/ 5 s selectable
Alarm output	N.O./N.C., 28 V DC 200 mA max.	N.O./N.C., 3.6 V DC 10 mA max.	N.O./N.C., 28 V DC 200 mA max.	N.O./N.C., 3.6 V DC 10 mA max.
Tamper switch	N.C. 28 V DC 100 mA max. The contact opens once the casing is detached.		N.C. 28 V DC 100 mA max. The contact opens once the casing is detached.	
Warm-up time	Approx. 60 s		Approx. 60 s	
Power supply	9.5 to 16 V DC	2.7 to 3.6 V DC (CR123A battery)	9.5 to 16 V DC	2.7 to 3.6 V DC (CR123A battery)
Current	12 V DC Stand-by: 11mA, Max.: 13 mA	3 V DC Stand-by: 10цА, Max.: 4 mA	12 V DC Stand-by: 11mA, Max.: 13 mA	3 V DC Stand-by: 10цА, Max.: 4 mA
PIR sensitivity	H/M/L		H/ M/ L	
Weight	50 g (1.76 oz)		50 g (1.76 oz)	
Operation temperature	-20 to +50°C (-4°F to +122°F)		-20 to +50°C (-4°F to +122°F)	
Operation humidity	< 95%		< 95%	
Location	Indoors		Indoors	
Dimensions	ø52 x 42.5 mm (ø2.05 in. x 1.67 in.): without switch box mount		ø52 x 35.5 mm (ø2.05 in. x 1.40 in.): without switch box mount	
	86 x 86 x 42.5 mm (3.39 x 3.39 x 1.67 in.): with 86-type box mount		86 x 86 x 36.5 mm (3.39 x 3.39 x 1.44 in.): with 86-type box mount	

Dimensions

AP-360B/360BR



AP-20NB/20NBR



Specifications and designs are subject to change without prior notice.

These units are designed to detect an intruder and activate an alarm control panel. Being only a part of a complete system, we cannot accept responsibility for any damages or other consequences resulting from an intrusion.

